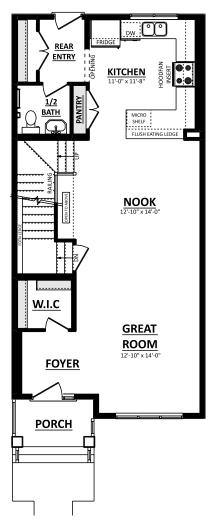
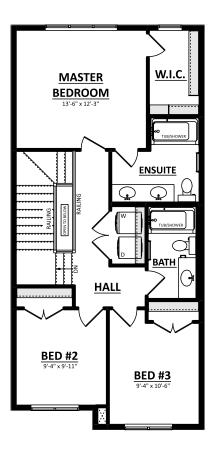




THE BRODY 1565 Sq.Ft.



MAIN FLOOR PLAN 823 Sq.Ft.

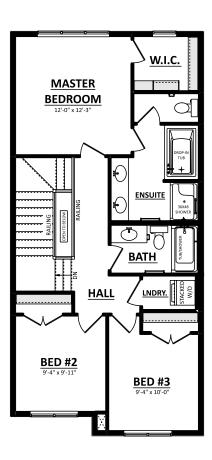


SECOND FLOOR PLAN 742 Sq.Ft.

Artistic concept only. Plans and specs subject to change. Not all plans suitable to all subdivisions. Architectural guideline requirements may be extra. Errors and omissions excepted.



THE BRODY Optional Layouts



SECOND FLOOR PLAN (OPT. MASTER SUITE) 742 Sq.Ft.

Artistic concept only. Plans and specs subject to change. Not all plans suitable to all subdivisions. Architectural guideline requirements may be extra. Errors and omissions excepted.